

GOVERNMENT OF KARNATAKA

DEPARTMENT OF HEALTH & FAMILY WELFARE

COVID-19

MEDIA BULLETIN

DATE: 16.02.2023

The first case of Corona Virus infection, which has caused a pandemic resulting in catastrophic health implications and human miseries throughout the globe, was detected in state on 08.03.2020. It was a case of international traveler returning to Bengaluru Urban.

A robust surveillance system with elaborate contingency plan is in place for limiting the spread of the disease.

In the fight against COVID-19 pandemic an effective intervention in the form of COVID vaccination has been implemented in Karnataka since January 16th 2021 as per Government of India operational guidelines.

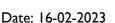
The state is addressing the ongoing challenge of COVID 19 through the 5 pillars of Management i.e., "Test- Track- Treat- Vaccinate and Adherence to COVID Appropriate Behaviour".

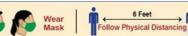
1	Today's Discharges	31
2	Total Discharges	4032865
3	Today's Tests Conducted	5449
4	Total Tests Conducted	70098464
5	New Cases Reported Today (15.02.2023, 00:00 to 23:59)	47
6	Total Active Cases	147
7	Today's Deaths Reported	0
8	Total Covid Deaths	40268
9	Total Positive Cases	4073322
10	Positivity Rate for the day (15.02.2023, 00:00 to 23:59)	0.86%
11	Weekly Total Positivity Rate [#]	0.64%
12	Case Fatality Rate (CFR) for the day (15.02.2023, 00:00 to 23:59)	0.00
13	Weekly Case Fatality Rate [#]	0.37%


From 10-02-2023 to 16-02-2023

		CUMULA	ATIVE					
SI. No	Intl Airport	No of Intl flights	No of passengers	Passenger tested	Result Recived	Positive Reports	Positive (Feb - 2023)	Positive since 2020
1	Bengaluru	31	5174	119	104	0	05	3616
2	Managaluru	5	638	15	0	0	0	678

	Particulars	Cumulative
Α	Total Passengers screened at Air ports	2406088
В	Total Passengers tested at Airports	74032









COVID-19 Vaccination coverage report as on 16.02.2023 (3:30 PM) Source: CoWIN Portal district wise report							
	Day 761 (till 3:30 PM)	Cumulative (16.01.2021 to 16.02.2023)					
Achievement of HCW 1st dose	0	766653					
Achievement of HCW 2nd dose	0	767122					
Achievement of HCW Precaution Dose	0	545175					
Achievement of FLW 1st dose	0	946409					
Achievement of FLW 2nd dose	0	949615					
Achievement of FLW Precaution Dose	0	610653					
Achievement of 12-14 years 1st dose	0	2325102					
Achievement of 12-14 years 2nd dose	1	2150572					
Achievement of 15-17 years 1st dose	2	2816377					
Achievement of 15-17 years 2nd dose	1	2719780					
Achievement of 18-44 years 1st dose	15	29396273					
Achievement of 18-44 years 2nd dose	12	29575709					
Achievement of 44-59yrs 1st dose	0	11601218					
Achievement of 44-59yrs 2nd dose	2	11776580					
Achievement of above 60 years 1st dose	0	7321548					
Achievement of above 60 years 2nd dose	0	7450832					
Achievement of 18+ years Precaution Dose	22	6711366					
Achievement of 60+ years Precaution Dose	1	3711188					
Achievement of > 45 years 1st dose	0	18922766					
Achievement of > 45 years 2nd dose	2	19227412					
Total 1st dose administered	17	55173580					
Total 2nd dose administered	16	55390210					
Total Precaution Doses administered	23	11578382					
Total Achievement	56	122142172					
Severe AEFIs	0	2					
Serious AEFIs	0	23					

LABORATORY DATA

Test done details -15-02-2023						
Date	Rapid Antigen Detection Test	RT PCR & Other methods	Total Test			
Today	2013	3436	5449			
Cumulative Total (For 2023 till today)	125319	242597	367916			
Cumulative Total (For 2022)	3165442	9977684	13143126			
Cumulative Total (For year 2021)	6954678	35436679	42391357			
Cumulative Total (for year 2020)	3726803	10469262	14196065			
Cumulative Total (Tilldate)	13972242	56126222	70098464			

	Genome Sequencing COVID -19 Variants identified till date.								
SI.	VoC/VoI	March 2021- Dec-2021		Jan-2022- Dec-2022		Jan-23		Grand Total	
No.		VOC reported	% contribution	VOC reported	% contributio	VOC reported	% contribution	VOC reported	% contribution
1	Alpha	156	3.50%	-	-	-		156	0.80%
2	Beta	8	0.20%	-	-	-		8	0.04%
3	Delta & its Sublineages	4027	90.70%	599	4.02%			4626	23.76%
4	Others (ETA/kappa/ pango)	184	4.10%	961	6.45%	77	53.47%	1222	6.27%
5	Omicron of Which	66	1.50%	13319	89.50%	67	46.52%	13452	69.11%
5a	BA 1.1.529	62	93.90.%	1809	13.58%	2	2.98%	1873	13.92%
5b	BA1	4	6.10%	132	0.99%			136	1.01%
5c	BA2	-		9804	74.53%	5	7.46%	9909	73.66%
5d	BA3	-	-	19	0.14%			19	0.14%
5e	BA4	-	-	102	0.76%	0		102	0.75%
5F	BA5	-	-	1132	8.49%			1132	8.41%
	(i) XBB			221	1.65%	60	89.55%	221	1.61%
	Total	4441		14879		144		19464	

^{*}Data received from SSU.









Programmatic Updates

Mental Health Counselling Data (held on 15.02.2023)

No of patients counselled	Cumulative No of patients counselled
5	2807947

1	Karnataka has operationalised State Control Room & District Control Room for real time monitoring, address COWIN portal issues, AEFI queries and media scanning.
02	"Corona Watch" Mobile AP-P- can be downloaded from https://covid19.karnataka.gov. in In this app you can see
	the spots visited by Positive Patients up to 14 days Prior to testing Positive. Also, it shows the nearest First
	Respondent Hospitals and Helpline numbers.
03	During the COVID-19 lockdown period, for assisting public on fever, cold, cough & respiratory Problems
	a unique helpline Number 14410 called "Apthamitra" has been started by Government of Karnataka. 210 lines
	have been reserved for receiving calls of COVID-19.
04	To know the Result of the Covid test using SRF ID, please followthe link-
	https://www.covidwar.karnataka.gov.in/service1

Appeal to Public: Any individual who has been in personal contact with COVID-19 infected person must remain in Home Isolation irrespective of having any symptoms or not. Also, should self-notify if symptomatic to nearest Government Hospital or free call "Aptamitra" Helpline 14410. Follow COVID appropriate behavior such as maintain personal hygiene, wear mask covering both nose and mouth, use tissue paper/handkerchief while coughing or sneezing, frequently wash hands with soap and water or use hand sanitizer, maintain social distance and avoid attending mass social gatherings etc.,

All the Guidelines and Advisories are available at State Health and Family Welfare Department Website:

https://karunadu.karnataka.gov.in/hfw/kannada/Pages/covid-19.aspx

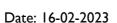
Govt. of Karnataka Official COVID-19 Information Website:

http://covid19.karnataka.gov.in

Date: 16-02-2023

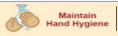
COVID-19 Vaccination Program Information:

District wise COVID-19 vaccination coverage Cumulative till 16.02.2023, 3:30 PM (Source: District wise coverage in CoWIN Portal) Achievement Front Line Worker District Achievement Health Care Worker Achievement of 45+ years **Total Achievement** of 60+ years Total Doses Precautio Dose Precaution Dose 1st Dose 2nd Dose 1st Dose 2nd Dose caution Dose SLNo 1st Dose 2nd Dose RRMP 382052 373679 Belagavi Mysore Bellary Tumkur Kalaburgi Vijayapura Dakshina Kannada Dharwad Hassan Bagalkot Mandya Raichur Bangalore Urban Chitradurga Shimoga Ridar Davanagere Kolar Haveri Koppal Uttar Kannada Udupi Chikkaballapur Yadgir Bangalore Rural Ramanagara Chikamagalu Gadag Chamaraianaga Kodagu Total 2325102 2150572











	Districtwise Abstract of COVID-19								
SI. No	District Name	Today's Positives	Total Positives	Today's Discharges	Total Discharges	Total Active Cases	Today's Reported Covid Deaths	Total Covid Deaths	Death due to Non-Covid reasons
1	Bagalakote	0	41209	0	40840	0	0	369	0
2	Ballari	1	117399	1	115608	2	0	1787	2
3	Belagavi	0	101831	0	100823	0	0	1006	2
4	Bengaluru Rural	0	80388	0	79474	2	0	912	0
5	Bengaluru urban	42	1877765	22	1860671	103	0	16990	1
6	Bidar	0	30057	0	29633	0	0	420	4
7	Chamarajanagara	0	44381	0	43842	0	0	528	11
8	Chikkaballapura	1	56184	0	55715	6	0	462	1
9	Chikkamagaluru	0	58084	0	57677	0	0	407	0
10	Chitradurga	0	46605	0	46359	4	0	242	0
11	Dakshina Kannada	0	137198	0	135334	2	0	1852	10
12	Davanagere	0	58183	0	57555	0	0	628	0
13	Dharwada	0	86398	0	84978	4	0	1409	7
14	Gadag	0	30698	0	30359	0	0	339	0
15	Hassana	1	145840	0	144527	2	0	1309	2
16	Haveri	0	27229	0	26554	0	0	675	0
17	Kalaburagi	0	77653	0	76762	0	0	891	0
18	Kodagu	0	50876	0	50520	1	0	354	1
19	Kolara	0	64236	2	63565	4	0	667	0
20	Koppala	0	41591	0	41046	0	0	545	0
21	Mandya	0	102463	1	101748	3	0	712	0
22	Mysuru	1	234016	1	231435	8	0	2573	0
23	Raichuru	0	46333	0	45962	2	0	369	0
24	Ramanagara	0	31328	0	30979	0	0	349	0
25	Shivamogga	1	84692	4	83543	3	0	1145	1
26	Tumakuru	0	160878	0	159655	0	0	1223	0
27	Udupi	0	96458	0	95908	0	0	550	0
28	Uttara Kannada	0	72055	0	71235	1	0	819	0
29	Vijayapura	0	41233	0	40711	0	0	522	0
30	Yadagiri	0	30025	0	29814	0	0	211	0
31	Others*	0	36	0	33	0	0	3	0
	Total	47	4073322	31	4032865	147	0	40268	42











Annexure – I

	Today's Discharges						
Sl.No	District Name	Total	Patient Number*				
1	Bagalakote	0	0				
2	Ballari	1	4129577				
3	Belagavi	0	0				
4	Bengaluru Rural	0	0				
5	Bengaluru Urban	22	4129531 4129532 4129535 4129539 4129549 4129550 4129556 4129567 4129569 4129581 4129578 4129589 4129590 4129603 4129598 4129604 4129605 4129606 4129607 4129599 4129602 4129609				
6	Bidar	0	0				
7	Chamarajanagara	0	0				
8	Chikkaballapura	0	0				
9	Chikkamagaluru	0	0				
10	Chitradurga	0	0				
11	DakshinaKannada	0	0				
12	Davanagere	0	0				
13	Dharwada	0	0				
14	Gadag	0	0				
15	Hassana	0	0				
16	Haveri	0	0				
17	Kalaburagi	0	0				
18	Kodagu	0	0				
19	Kolara	2	4129587 4129588				
20	Koppala	0	0				
21	Mandya	1	4129601				
22	Mysuru	1	4129580				
23	Raichuru	0	0				
24	Ramanagara	0	0				
25	Shivamogga	4	4129594 4129595 4129596 4129597				
26	Tumakuru	0	0				
27	Udupi	0	0				
28	Uttara Kannada	0	0				
29	Vijayapura	0	0				
30	Yadagiri 	0	0				
	Total	31					

^{*} Patient numbers are State P Code

Annexure – 2

No COVID-19 Death reported today.







